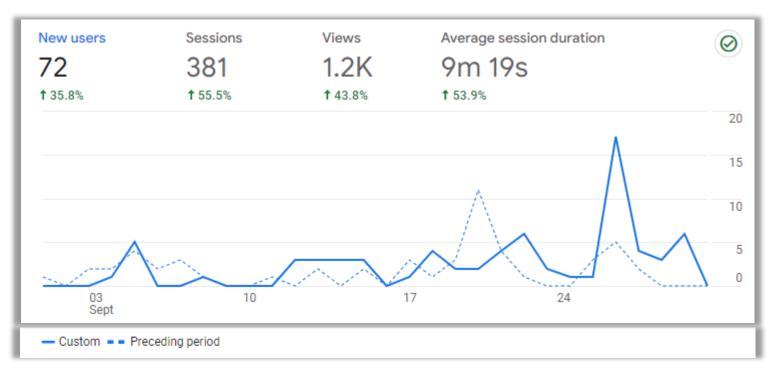
Web and Communications Statistics

BAQUNIN

From 1 to 30 September 2023



Session is a group of interactions that take place on your website within a given time frame

Users are defined by a unique ID.

Views is recorded every time a page is visited.

Avg. session duration is the average amount of time the website visitors spend on the site from the moment they enter it till the moment they leave.

New Visitor: a visitor who did not have Google Analytics cookies when they hit the first page in this visit. If a visitor deletes their cookies and comes back to the site, the visitor will be counted as a new visitor.

Returning Visitor: a visitor with existing Google Analytics cookies

from a previous visit

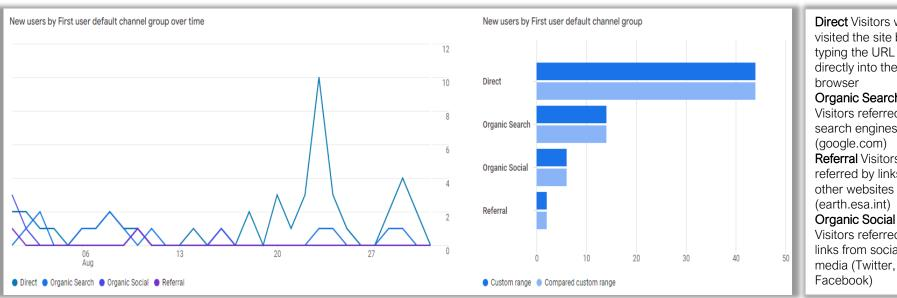
New users	Returning users	Sessions per user		
72	55	4.1		
† 35.8%	† 48.6%	† 14.2%		



Web and Communications Statistics

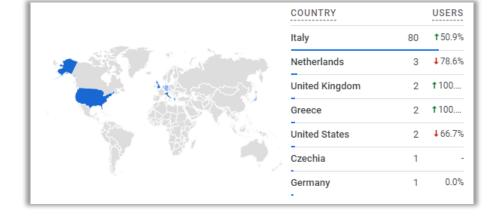


From 1 to 30 September 2023



Direct Visitors who visited the site by typing the URL directly into their Organic Search Visitors referred by search engines (google.com) **Referral** Visitors referred by links on other websites (earth.esa.int) Organic Social Visitors referred by links from social

The graphic on the right provides basic information on Bagunin's website visitors geographic location and shows the countries where they are accessing from in the reporting period time.



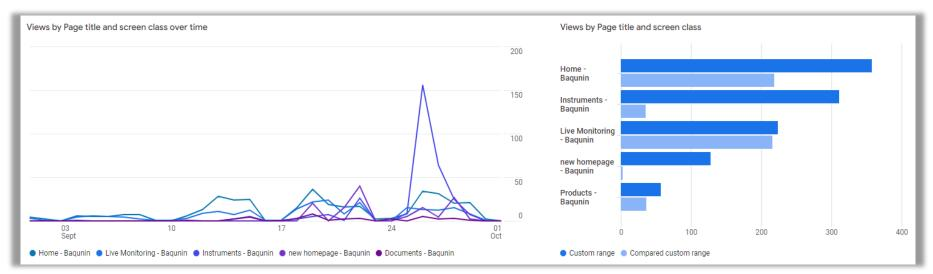


Web and Communications Statistics



From 1 to 30 September 2023

This section explains which pages the visitors access most frequently.



These are the pages that get the most views

l	Page title and screen class 🔻 🛨	↓ Views	Users	Views per user	Average engagement time
		1,232	94	13.11	5m 14s
		100% of total	100% of total	Avg 0%	Avg 0%
1	Home - Baqunin	358	61	5.87	1m 30s
2	Instruments - Baqunin	311	42	7.40	1m 51s
3	Live Monitoring - Baqunin	224	40	5.60	4m 31s
4	new homepage - Baqunin	128	12	10.67	7m 31s
5	Products - Baqunin	57	21	2.71	0m 39s

